
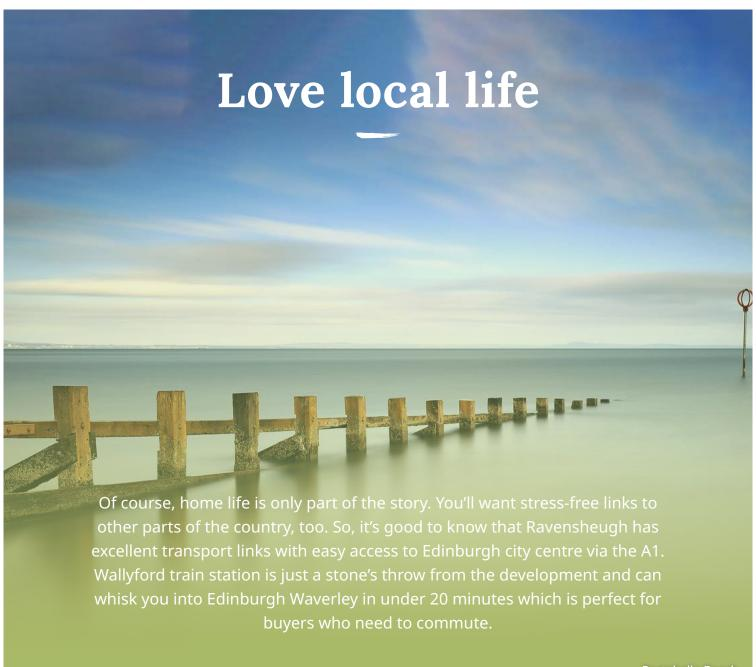




## **Contents**





Portobello Beacl





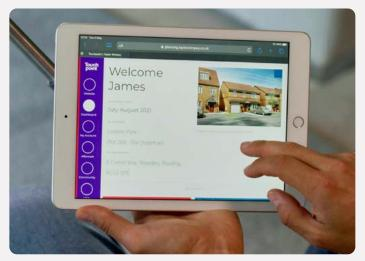
# Personalise your home

A new Taylor Wimpey home is a blank canvas, ready for you to put your stamp on even before you move in.

You can choose from a range of high quality options for your kitchen, bedroom and bathroom to suit your taste – and all from the comfort of your sofa. We offer a range of contemporary and traditional kitchen units and patterned or plain tiles for your bathroom, so whatever your preferred style we've got you covered.

Using our innovative Options Online tool, you can visualise your new home room-by-room and customise each as you go. For example, across different rooms, you can select your personal favourite from our extensive range of flooring offerings which include luxury carpet, LVT, vinyl and tiles. You can also choose your options with the help of your Sales Executive if you'd prefer.

Our customers have created some fantastic spaces in their homes and you can get inspiration from their choices by following us on Instagram. You can also check out a host of interior design tips on our website.





Options availability is subject to build stage of plots and options won't be available if plots have reached a certain build stage. Please contact the Sales Executive for further information.

### Included as standard

From the external features to the finishing touches, every detail of our homes is designed with our customers in mind.

While you'll have the choice to upgrade some of our standard offerings, all of our houses are fitted with a range of high quality features at no extra cost to you.

You'll find a complete list of all items that come as standard in your house below.



#### **Kitchens**

All of our kitchens are fitted with beautiful units and worktops and you can choose your preferred style and colour to create your perfect cooking and entertaining space.

A range of accessories including stylish splashbacks, a stainless steel sink and taps, and lighting\* give your kitchen a clean, contemporary finish. You'll get a modern, energy efficient oven with built-in hob and integrated hood.

### Utility rooms<sup>†</sup>

Units will be fitted to match your chosen kitchen style, complete with a sink and tap. If your home has a toilet in the utility room, we'll fit a contemporary white basin and toilet for a sleek finish.



### Bathrooms, en suites and shower rooms

Modern white sanitaryware, including toilet, basin and bath with chrome taps give your main bathroom a clean look. The matching sanitaryware is fitted in en suites and shower rooms which also benefit from an shower and glass enclosure.

For a distinct look, we offer a varied range of ceramic wall tiles for you to choose from to make your bathroom and en suite stand out from the crowd.

#### Garden<sup>†</sup>

The outside of your home is just as carefully considered as the inside. You'll get a fully turfed and landscaped front garden – including plants. The back garden includes a slabbed area and your privacy is protected by a garden fence.



All of the specification listed is included in our houses as standard. For the specification included in our apartments, please see the separate apartment specification list. Standard specifications are correct at time of going to print, but are subject to change without notice. Please contact the Sales Executive for further information, † = Where applicable.

# Specification of our houses

Kitchens	
'Symphony' kitchen with a selection of doors,worktops and upstands	<b>✓</b>
1.5 bowl stainless steel insert sink c/w mixer taps* (housetype specific)	✓
Single oven*	✓
Integrated Pull Out Hood with Filter	✓
Zanussi 4 burner stainless steel gas hob	✓
Zanussi integrated washing machine, dishwasher and 70/30 fridge freezer	*
Soft close doors	✓
Stainless steel splashback	✓
Bathrooms, en suites, utility and cloakrooms	
White free-standing sanitary ware	✓
Chrome mixer tap	✓
3 rows of tiles to bath and splashback to basin (2 rows if tile is portrait)	✓
Thermostatic shower with shower curtain and full height tiling on the shower wall dropping to 3 tiles halfway along * (house type specific)	✓
Full height tiling to shower enclosure and splashback to basin	✓
Shower tray and 'Roman' chrome finish glass shower door	✓
Central heating/hot water system	
Gas central heating providing hot water	<b>✓</b>
White thermostatic controlled radiators	✓
Mains pressure hot water system providing plumbing free roof space	✓
Cavity wall insulation	<b>✓</b>
Loft insulation in line with building regulations	✓
Electrical features	
Power points in line with NHBC requirements	✓
TV socket to lounge and bedroom one (if indicated on service layout)	✓
Master telephone socket to lounge	✓

<sup>=</sup> Standard features \* = Options, upgrades and colour choices are available subject to stage of construction † = Where applicable

# Specification of our houses

Finishing Touches	
White emulsion to walls	<b>✓</b>
Flat white finish to ceilings	<b>√</b>
White paint to woodwork	<b>√</b>
White pre-finished doors with chrome ironmongery	✓
Ground floor concrete finish (no latex or screed)	*
Half height tiling to walls around bath area (only in all main bathrooms)	*
External Features	
Solar panels	✓
PVCu fascia and soffit	✓
Front and Rear Outdoor Light with PIR	<b>✓</b>
Chrome door furniture	✓
Security and Safety	
Mains operated smoke detectors supplied in line with Building Regulations	✓
Double-glazed PVC-U windows with multi-point locking	✓
Double-glazed PVC-U multi-point locking french doors (plot specific)	✓
GRP front entrance door with multi-point locking	✓
Gardens, Paths and Drives	
Turf to front garden	✓
Fencing as boundary enclosure layout with 1.8m open board fence and 450mm post and rail (divisional)	<b>✓</b>
Topsoil rotavated rear garden	✓
Monoblock Driveway	✓
NHBC 10-year Warranty	
NHBC 10 year Build Mark policy	✓
Taylor Wimpey warranty for 2 years from date of Legal Completion	✓

<sup>✓ =</sup> Standard features \* = Options, upgrades and colour choices are available subject to stage of construction † = Where applicable

# Our homes



### The Andrew

2 BEDROOM HOME, TOTAL 727 sq ft / 66.5m<sup>2</sup>



### **GROUND FLOOR**

Kitchen

2.06m × 3.30m 6' 9" × 10' 10"

Living Room/Dining Area

4.02m x 3.54m 13′ 2″ x 11′ 8″

WC

1.80m x 1.22m 5′ 11″ x 4′ 0″



### FIRST FLOOR

**Bedroom 1** 

4.02m x 3.59m 13' 2" x 11' 9"

Bedroom 2 (max)

4.02m x 2.40m 13' 2" x 7' 11"

Bathroom (over bath)

1.77m x 2.10m 5′ 10″ x 6′ 11″



### The Baxter

3 BEDROOM HOME, TOTAL 818 sq ft / 76m<sup>2</sup>



### **GROUND FLOOR**

Kitchen (max)

2.39m x 2.77m 7′ 10″ x 9′ 1″

Living Room/Dining Area (max)

4.58m x 4.10m 15′ 0″ x 13′ 5″

WC

2.39m x 1.17m 7′ 10″ x 3′ 10″



### FIRST FLOOR

Bedroom 1 (max)

4.58m x 3.64m 15′ 0″ x 11′ 11″

Bedroom 2 (max)

2.59m x 3.33m 8′ 6″ x 10′ 11″

Bedroom 3 (max)

1.92m x 3.33m 6′ 4″ x 10′ 11″

Bathroom (over bath)

1.81m x 2.00m 5′ 11″ x 6′ 7″



### The Blair

### 3 BEDROOM HOME, TOTAL 915 sq ft / 85m²



### **GROUND FLOOR**

Kitchen/Dining Area (max)

5.10m x 2.77m	16′ 9″ x 9′ 1″
Living Room 3.18m x 4.10m	10′ 5″ x 13′ 5″
WC	10 3 X 13 3
2.22m x 1.17m	7′ 3″ x 3′ 10″



<b>Bedroom 1</b> (max) 4.01m x 3.64m	13′ 2″ x 11′ 11″
<b>Bedroom 2</b> (max) 2.88m x 3.33m	9′ 6″ x 10′ 11″
<b>Bedroom 3</b> 2.19m x 3.33m	7′ 2″ x 10′ 11″
Bathroom (overbath) 1.81m x 2.00m	5′ 11″ x 6′ 7″
En suite (over shower) 1.73m x 2.02m	5′ 8″ x 6′ 8″

<sup>\*</sup>Plot specific windows. The floor plans depict a typical layout of this house type. For exact plot specification, details of external and internal finishes, dimensions and floor plan differences consult your sales executive. The sq ft / sq m stated is the net sales area described in the RICS Code of Measurement 6th Edition. It is the area of the building measured to the plaster finish of the perimeter walls at each floor level. The measurement includes internal walls, service boxings and voids over stairs. It excludes internal garages and areas with less than 1.5m headroom. All dimensions are + or - 50mm and floor plans are not shown to scale. The kitchen layout and furniture positions are for indicative purposes only. The computer generated image is for illustrative purposes only and it is from an imaginary viewpoint within an open space area. Its purpose is to give a feel for the development, not an accurate description of each property. The Illustration shows a typical Taylor Wimpey home of this type, but there are, however, variances from site to site. External materials, finishes, landscaping and the position of garages (where provided) may vary throughout the development. Properties may also be built handed (mirror image). Images may include optional upgrades at an additional cost. Please ask for further details. RB14337 / November 2024



### The Boswell

3 BEDROOM HOME, TOTAL 859SQ FT / 79.9M<sup>2</sup>



#### **GROUND FLOOR**

Kitchen/Dining Area

141401141111111111111111111111111111111	•
4.58m x 2.98m	15′ 0″ x 9′ 9″
Living Room	
4.63m x 3.17m	15′ 2″ x 10′ 5″
WC	
1.82m x 1.10m	6′ 0″ x 3′ 7″



#### FIRST FLOOR

Bedroom 1
3.33m x 3.21m
10' 11" x 10' 6"

Bedroom 2
2.61m x 3.03m
8' 7" x 9' 11"

Bedroom 3
1.94m x 3.03m
6' 4" x 9' 11"

Bathroom
1.83m x 1.99m
6' 0" x 6' 6"

En suite
1.83m x 2.43m
6' 0" x 8' 0"

<sup>\*</sup>Plot specific windows. The floor plans depict a typical layout of this house type. For exact plot specification, details of external and internal finishes, dimensions and floor plan differences consult your sales executive. The sq ft / sq m stated is the net sales area described in the RICS Code of Measurement 6th Edition. It is the area of the building measured to the plaster finish of the perimeter walls at each floor level. The measurement includes internal walls, service boxings and voids over stairs. It excludes internal garages and areas with less than 1.5m headroom. All dimensions are + or - 50mm and floor plans are not shown to scale. The kitchen layout and furniture positions are for indicative purposes only. The computer generated image is for illustrative purposes only and it is from an imaginary viewpoint within an open space area. Its purpose is to give a feel for the development, not an accurate description of each property. The illustration shows a typical Taylor Wimpey home of this type, but there are, however, variances from site to site. External materials, finishes, landscaping and the position of garages (where provided) may vary throughout the development. Properties may also be built handed (mirror image). Images may include optional upgrades at an additional cost. Please ask for further details. RB14337 / November 2024



### The Chalmers

3 BEDROOM HOME, TOTAL 1015sq ft / 94.3m<sup>2</sup>



#### **GROUND FLOOR**

Kitchen (max)

2.68m x 3.56m 8' 10" x 11' 8"

Living Room/Dining Area

3.87m x 5.47m 12′ 9″ x 18′ 0″

WC (max)

1.73m x 2.13m 5′ 8″ x 7′ 0″



#### FIRST FLOOR

**Bedroom 1** 

3.55m x 3.65m 11′ 8″ x 12′ 0″ **Bedroom 2**3.04m x 3.65m 10′ 0″ x 12′ 0″ **Bedroom 3** (max)
3.76m x 3.05m 12′ 4″ x 10′ 0″ **Bathroom** (over bath)
2.83m x 2.03m 9′ 4″ x 6′ 8″

En suite (over shower)

2.44m x 1.84m 8' 0" x 6' 1"



# The Douglas

4 BEDROOM HOME, TOTAL 1117sq ft / 103.7m<sup>2</sup>



### **GROUND FLOOR**

<b>Kitchen</b> 2.97m x 3.60m	9′ 9″ x 11′ 10″
<b>Living Room</b> 3.48m x 4.42m	11′ 5″ x 14′ 6″
<b>Dining Room</b> (max) 2.52m x 3.13m	8′ 4″ x 10′ 4″
<b>WC</b> 1.87m x 1.25m	6′ 2″ x 4′ 1″



<b>Bedroom 1</b> 2.76m × 3.45m	9′ 1″ × 11′ 4″
<b>Bedroom 2</b> (max) 2.83m × 3.72m	9′ 3″ × 12′ 3″
<b>Bedroom 3</b> (max) 3.66m × 2.36m	12′ 0″ × 7′ 9″
<b>Bedroom 4</b> (max) 3.04m × 3.19m	10' 0" × 10' 6"
Bathroom 2.54m × 1.60m	8′ 3″ × 5′ 3″
En suite (over shower) 2.08m × 1.65m	6′ 10″ × 5′ 4″

<sup>\*</sup>Plot specific windows. The floor plans depict a typical layout of this house type. For exact plot specification, details of external and internal finishes, dimensions and floor plan differences consult your sales executive. The sq ft / sq m stated is the net sales area described in the RICS Code of Measurement 6th Edition. It is the area of the building measured to the plaster finish of the perimeter walls at each floor level. The measurement includes internal walls, service boxings and voids over stairs. It excludes internal garages and areas with less than 1.5m headroom. All dimensions are + or - 50mm and floor plans are not shown to scale. The kitchen layout and furniture positions are for indicative purposes only. The computer generated image is for illustrative purposes only and it is from an imaginary viewpoint within an open space area. Its purpose is to give a feel for the development, not an accurate description of each property. The Illustration shows a typical Taylor Wimpey home of this type, but there are, however, variances from site to site. External materials, finishes, landscaping and the position of garages (where provided) may vary throughout the development. Properties may also be built handed (mirror image). Images may include optional upgrades at an additional cost. Please ask for further details. RB14337 / November 2024



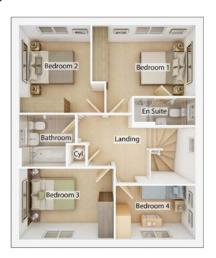
### The Drummond

4 BEDROOM HOME, TOTAL 1205sq ft / 111.9m<sup>2</sup>



### **GROUND FLOOR**

<b>Kitchen</b> 3.07m x 3.80m	10′ 1″ x 12′ 6″
<b>Living Room</b> 3.44m x 4.99m	11′ 3″ x 16′ 4″
<b>Dining Room</b> 3.72m x 3.11m	12′ 2″ x 10′ 3″
<b>WC</b> 1.86m x 1.16m	6′ 1″ x 3′ 10″



<b>Bedroom 1</b> 3.97m x 2.72m	13′ 0″ x 8′ 11″
<b>Bedroom 2</b> 2.74m x 3.36m	9′ 0″ x 11′ 0″
<b>Bedroom 3</b> 3.65m x 2.72m	12′ 0″ x 8′ 11″
<b>Bedroom 4</b> 3.07m x 2.06m	10′ 1″ x 6′ 9″
Bathroom 2.15m x 2.02m	7′ 1″ × 6′ 7″
<b>En suite</b> 2.36m x 1.05m	7′ 9″ x 3′ 5″

<sup>\*</sup>Plot specific windows. The floor plans depict a typical layout of this house type. For exact plot specification, details of external and internal finishes, dimensions and floor plan differences consult your sales executive. The sq ft / sq m stated is the net sales area described in the RICS Code of Measurement 6th Edition. It is the area of the building measured to the plaster finish of the perimeter walls at each floor level. The measurement includes internal walls, service boxings and voids over stairs. It excludes internal garages and areas with less than 1.5m headroom. All dimensions are + or - 50mm and floor plans are not shown to scale. The kitchen layout and furniture positions are for indicative purposes only. The computer generated image is for illustrative purposes only and it is from an imaginary viewpoint within an open space area. Its purpose is to give a feel for the development, not an accurate description of each property. The illustration shows a typical Taylor Wimpey home of this type, but there are, however, variances from site to site. External materials, finishes, landscaping and the position of garages (where provided) may vary throughout the development. Properties may also be built handed (mirror image). Images may include optional upgrades at an additional cost. Please ask for further details. RB14337 / November 2024



# The Dunlop

4 BEDROOM HOME, TOTAL 1242sq ft / 115.4m<sup>2</sup>







### **GROUND FLOOR**

Kitchen/Dining Area

5.06m x 2.91m	16′ 7″ x 9′ 6″
Living Room	
3.12m x 4.15m	10′ 3″ x 13′ 7″
WC	
1.18m x 1.86m	3′ 10″ x 6′ 1″

### FIRST FLOOR

Bedroom 2
3.00m x 3.13m 9' 10" x 10' 3"

Bedroom 3
2.60m x 3.11m 8' 6" x 10' 3"

Bedroom 4
2.44m x 3.11m 8' 0" x 10' 3"

Bathroom
2.05m x 2.11m 6' 9" x 6' 11"

### SECOND FLOOR

Bedroom 1

3.98m x 3.30m 13′ 1″ x 10′ 10″

En suite
2.20m x 1.89m 7′ 2″ x 6′ 2″

Dressing Room
1.89m x 1.52m 6′ 2″ x 5′ 0″

<sup>\*</sup>Plot specific windows. The floor plans depict a typical layout of this house type. For exact plot specification, details of external and internal finishes, dimensions and floor plan differences consult your sales executive. The sq ft / sq m stated is the net sales area described in the RICS Code of Measurement 6th Edition. It is the area of the building measured to the plaster finish of the perimeter walls at each floor level. The measurement includes internal walls, service boxings and voids over stairs. It excludes internal garages and areas with less than 1.5m headroom. All dimensions are + or - 50mm and floor plans are not shown to scale. The kitchen layout and furniture positions are for indicative purposes only. The computer generated image is for illustrative purposes only and it is from an imaginary viewpoint within an open space area. Its purpose is to give a feel for the development, not an accurate description of each property. The illustration shows a typical Taylor Wimpey home of this type, but there are, however, variances from site to site. External materials, finishes, landscaping and the position of garages (where provided) may vary throughout the development. Properties may also be built handed (mirror image). Images may include optional upgrades at an additional cost. Please ask for further details. RB14337 / November 2024



### The Fraser

### 4 BEDROOM HOME, TOTAL 1271sq ft / 118.1m<sup>2</sup>



### **GROUND FLOOR**

#### Kitchen/Dining Area

8.02m × 2.66m 26′ 4″ × 8′ 9

Living Room
3.17m × 5.24m 10′ 5″ × 17′ 2″

WC
2.03m × 1.10m 6′ 8″ × 3′ 6″



<b>Bedroom 1</b> 4.28m × 3.09m	14' 0" × 10' 1"
<b>Bedroom 2</b> 3.18m × 3.58m	10′ 5″ × 11′ 9″
<b>Bedroom 3</b> 3.68m × 2.89m	12′ 1″ × 9′ 6″
<b>Bedroom 4</b> 2.58m × 2.79m	8′ 5″ × 9′ 2″
Bathroom 2.58m × 2.20m	8′ 5″ × 7′ 3″
<b>En suite</b> 2.43m × 1.58m	8′ 0″ × 5′ 2″

<sup>\*</sup>Plot specific windows. The floor plans depict a typical layout of this house type. For exact plot specification, details of external and internal finishes, dimensions and floor plan differences consult your sales executive. The sq ft / sq m stated is the net sales area described in the RICS Code of Measurement 6th Edition. It is the area of the building measured to the plaster finish of the perimeter walls at each floor level. The measurement includes internal walls, service boxings and voids over stairs. It excludes internal garages and areas with less than 1.5m headroom. All dimensions are + or - 50mm and floor plans are not shown to scale. The kitchen layout and furniture positions are for indicative purposes only. The computer generated image is for illustrative purposes only and it is from an imaginary viewpoint within an open space area. Its purpose is to give a feel for the development, not an accurate description of each property. The illustration shows a typical Taylor Wimpey home of this type, but there are, however, variances from site to site. External materials, finishes, landscaping and the position of garages (where provided) may vary throughout the development. Properties may also be built handed (mirror image). Images may include optional upgrades at an additional cost. Please ask for further details. RB14337 / November 2024



### The Geddes

4 BEDROOM HOME, TOTAL 1348sq ft / 125.2m<sup>2</sup>



### **GROUND FLOOR**

### Kitchen/Dining Area

8.27m × 2.80m	27' 2" × 9' 2"
Living Room	
3.16m × 5.34m	10′ 5″ × 17′ 6″
WC	
2.54m × 1.14m	8' 4" × 3' 9"



<b>Bedroom 1</b> (max) 3.78m × 3.89m	12′ 5″ × 13′ 1″
<b>Bedroom 2</b> (max) 4.39m × 2.88m	14′ 5″ × 9′ 6″
<b>Bedroom 3</b> 2.65m × 3.48m	8′ 8″ × 11′ 5″
<b>Bedroom 4</b> 3.19m × 2.89m	10' 6" × 9' 6"
Bathroom (max) 2.25m × 2.34m	7′ 5″ × 7′ 8″
En suite 1 (over shower) 2.10m × 1.81m	6′ 11 × 5′ 11
En suite 2 (over shower) 2.65m × 1.73m	8′ 8″ × 5′ 8″

<sup>\*</sup>Plot specific windows. The floor plans depict a typical layout of this house type. For exact plot specification, details of external and internal finishes, dimensions and floor plan differences consult your sales executive. The sq ft / sq m stated is the net sales area described in the RICS Code of Measurement 6th Edition. It is the area of the building measured to the plaster finish of the perimeter walls at each floor level. The measurement includes internal walls, service boxings and voids over stairs. It excludes internal garages and areas with less than 1.5m headroom. All dimensions are + or - 50mm and floor plans are not shown to scale. The kitchen layout and furniture positions are for indicative purposes only. The computer generated image is for illustrative purposes only and it is from an imaginary viewpoint within an open space area. Its purpose is to give a feel for the development, not an accurate description of each property. The Illustration shows a typical Taylor Wimpey home of this type, but there are, however, variances from site to site. External materials, finishes, landscaping and the position of garages (where provided) may vary throughout the development. Properties may also be built handed (mirror image). Images may include optional upgrades at an additional cost. Please ask for further details. RB14337 / November 2024



### The Hume

### 4 BEDROOM HOME, TOTAL 1427sq ft / 132.7m<sup>2</sup>



### **GROUND FLOOR** Kitchen/Breakfast Area

#### 3.95m x 3.54m 13' 0" x 11' 7" Living Room (max) 4.28m x 4.15m 14' 1" x 13' 8" **Dining Room**

9'3" x 10'3" 2.81m x 3.12m wc

10' 0" x 11' 11"

3.04m x 3.63m

Study

1.12m x 2.15m 3′ 8″ x 7′ 1″



Bedroom 1	
3.50m x 4.30m	11′ 6″ x 14′ 1″
<b>Bedroom 2</b> 4.04m x 3.53m	13′ 3″ x 11′ 7″
<b>Bedroom 3</b> 3.08m x 2.92m	10′ 1″ x 9′ 7″
<b>Bedroom 4</b> 3.05m x 2.73m	10′ 0″ x 9′ 0″
<b>Bathroom</b> 1.95m x 2.10m	6′ 5″ x 6′ 11″
<b>En suite 1</b> 1.66m x 2.48m	5′ 5″ x 8′ 2″
<b>En suite 2</b> 1.93m x 2.38m	6′ 4″ × 7′ 10″

<sup>\*</sup>Plot specific windows. The floor plans depict a typical layout of this house type. For exact plot specification, details of external and internal finishes, dimensions and floor plan differences consult your sales executive. The sq ft / sq m stated is the net sales area described in the RICS Code of Measurement 6th Edition. It is the area of the building measured to the plaster finish of the perimeter walls at each floor level. The measurement includes internal walls, service boxings and voids over stairs. It excludes internal garages and areas with less than 1.5m headroom. All dimensions are + or - 50mm and floor plans are not shown to scale. The kitchen layout and furniture positions are for indicative purposes only. The computer generated image is for illustrative purposes only and it is from an imaginary viewpoint within an open space area. Its purpose is to give a feel for the development, not an accurate description of each property. The Illustration shows a typical Taylor Wimpey home of this type, but there are, however, variances from site to site. External materials, finishes, landscaping and the position of garages (where provided) may vary throughout the development. Properties may also be built handed (mirror image). Images may include optional upgrades at an additional cost. Please ask for further details. RB14337 / November 2024



### The Maxwell

4 BEDROOM HOME, TOTAL 1475sq ft / 137m<sup>2</sup>



### **GROUND FLOOR**

Kitchen/Dining Area		
8.69m x 3.07m	28' 6" x 10' 1"	
Living Room		
4.20m x 4.44m	13′ 9″ x 14′ 7″	
WC		
1.78m x 1.12m	5′ 11″ x 3′ 7″	
Utility		
1.82m x 2.14m	6' 0" x 7' 2"	



<b>Bedroom 1</b> (max) 4.20m × 4.49m	13′ 9″ × 14′ 9″
<b>Bedroom 2</b> (max) 3.39m × 3.39m	11′ 1″ × 11′ 1″
<b>Bedroom 3</b> 3.26m × 3.10m	10′ 8″ × 10′ 2″
<b>Bedroom 4</b> (max) 3.09m × 3.77m	10′ 2″ × 12′ 5″
Bathroom (over bath) 2.20m × 3.10m	7′ 3″ × 10′ 2″
En suite (inc. shower) 1.64m × 2.72m	5′ 5″ × 8′ 11″

<sup>\*</sup>Plot specific windows. The floor plans depict a typical layout of this house type. For exact plot specification, details of external and internal finishes, dimensions and floor plan differences consult your sales executive. The sq ft / sq m stated is the net sales area described in the RICS Code of Measurement 6th Edition. It is the area of the building measured to the plaster finish of the perimeter walls at each floor level. The measurement includes internal walls, service boxings and voids over stairs. It excludes internal garages and areas with less than 1.5m headroom. All dimensions are + or - 50mm and floor plans are not shown to scale. The kitchen layout and furniture positions are for indicative purposes only. The computer generated image is for illustrative purposes only and it is from an imaginary viewpoint within an open space area. Its purpose is to give a feel for the development, not an accurate description of each property. The illustration shows a typical Taylor Wimpey home of this type, but there are, however, variances from site to site. External materials, finishes, landscaping and the position of garages (where provided) may vary throughout the development. Properties may also be built handed (mirror image). Images may include optional upgrades at an additional cost. Please ask for further details. RB14337 / November 2024

# Ways to buy

Everyone knows buying a new home is an exciting time. But it can be a stressful one too, which is why our Sales Executives and Customer Relations Managers are there to help every step of the way, from your initial enquiry right through to opening the front door of your new home for the first time.

# Take your next step



Find your dream home on our website.



Book an appointment to view our show homes.



Take a virtual tour of our homes from the comfort of your sofa.



Have your questions answered by calling our Sales Executives on 0131 370 0533.



Find out how we can get you moving with our buying schemes.







RAVENSHEUGH St Clements Wells, Wallyford East Lothian EH21 8JU

CONTACT US ON 0131 370 0533

