# Stoneley Park


COPPENHALL, CHESHIRE

Stoneley Park is a beautiful development of 1, 2, 3 and 4 bedroom homes located in the sought-after area of Coppenhall.

Taylor Wimpey

## **Contents**

- Welcome to Stoneley Park
- Personalise your home



Included as standard



Our homes



→ Ways to buy



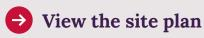
Take your next step



## Welcome to Stoneley Park

Stoneley Park is a community of 1, 2, 3 & 4 bedroom new homes in the suburban area of Coppenhall, located in the Cheshire town of Crewe. The development has been designed with direct access to green open space for residents to enjoy outdoor Cheshire life.











## Personalise your home

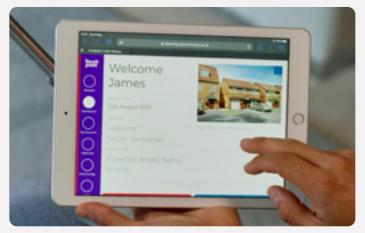
A new Taylor Wimpey home is a blank canvas, ready for you to put your stamp on even before you move in.

You can choose from a range of high quality options for your kitchen, bedroom and bathroom to suit your taste – and all from the comfort of your sofa. We offer a range of contemporary and traditional kitchen units and patterned or plain tiles for your bathroom, so whatever your preferred style we've got you covered.

Using our innovative Options Online tool, you can visualise your new home room-by-room and customise each as you go. For example, across different rooms, you can select your personal favourite from our extensive range of flooring offerings which include luxury carpet, LVT, vinyl and tiles. You can also choose your options with the help of your Sales Executive if you'd prefer.

Our customers have created some fantastic spaces in their homes and you can get inspiration from their choices by following us on Instagram. You can also check out a host of interior design tips on our website.







Options availability is subject to build stage of plots and options won't be available if plots have reached a certain build stage. Please contact the Sales Executive for further information.

## Included as standard

From the external features to the finishing touches, every detail of our homes is designed with our customers in mind.

While you'll have the choice to upgrade, all of our houses are fitted with a range of high quality features at no extra cost to you.

You'll find a complete list of all items that come as standard in your house below.



#### **Kitchens**

All of our kitchens are fitted with beautiful units and worktops and you can choose your preferred style and colour to create your perfect cooking and entertaining space.

A range of accessories including stylish splashbacks, a stainless steel sink and taps, and lighting\* give your kitchen a clean, contemporary finish. You'll get a modern, energy efficient oven with built-in hob and integrated hood.

## Utility rooms<sup>†</sup>

Units will be fitted to match your chosen kitchen style, complete with a sink and tap. If your home has a toilet in the utility room, we'll fit a contemporary white basin and toilet for a sleek finish.



### Bathrooms, en suites and shower rooms

Modern white sanitaryware, including toilet, basin and bath with chrome taps give your main bathroom a clean look. The matching sanitaryware is fitted in en suites and shower rooms which also benefit from an shower and glass enclosure. For a distinct look, we offer a varied range of ceramic wall tiles for you to choose from to make your bathroom and en suite stand out from the crowd.

### Garden<sup>†</sup>

The outside of your home is just as carefully considered as the inside. You'll get a fully turfed and landscaped front garden – including plants. The back garden includes a slabbed area and your privacy is protected by a garden fence.



All of the specification listed is included in our houses as standard. For the specification included in our apartments, please see the separate apartment specification list. Standard specifications are correct at time of going to print, but are subject to change without notice. Please contact the Sales Executive for further information, † = Where applicable.

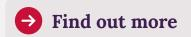
## Specification of our houses

Kitchens	
Fitted kitchen with choice of door fronts*	✓
Choice of post formed laminate worktops with matching upstand*	✓
Chrome 1.5 bowl sink and Zeno tap <sup>†</sup> /1 bowl	✓
Stainless steel electric oven and built-in gas hob	✓
Integrated hood	✓
Stainless steel splashback above hob	✓
Bathrooms, en suites, utility and cloakrooms	
Chrome taps and fittings	✓
Choice of splashback tiling from selected range*	✓
Modern white sanitaryware	✓
Central heating/hot water system	
Fully programmable gas central heating providing hot water	✓
White thermostatic controlled radiators	✓
Cavity wall insulation	✓
Loft insulation in line with building regulations	✓
Electrical features	
Power points in line with NHBC requirements	✓
	✓ ✓
Power points in line with NHBC requirements	
Power points in line with NHBC requirements  TV socket to lounge and bedroom one (if indicated on service layout)	<b>√</b>

<sup>✓ =</sup> Standard features \* = Options, upgrades and colour choices are available subject to stage of construction † = Where applicable

## Specification of our houses

Finishing touches	
White emulsion to walls and ceiling	<b>√</b>
White paint to woodwork	<b>√</b>
White doors with chrome ironmongery	<b>√</b>
External features	
Smooth finish buff concrete slabs to pathways and patios	<b>√</b>
Door number plate	<b>√</b>
Front outside light	<b>√</b>
Outside tap to rear garden	<b>√</b>
Security and safety	
Mains operated smoke detectors supplied in line with building regulations	<b>√</b>
Gardens, paths and drives	
Front garden turfed or shrubbed (weather permitting) <sup>†</sup>	<b>√</b>
1.8m fencing to rear garden	<b>√</b>
NHBC 10 year warranty	
NHBC 10 year Buildmark policy	<b>√</b>
Taylor Wimpey warranty for 2 years from date of legal completion	<b>✓</b>



## Our homes


4 bedroom homes



3 bedroom homes



2 bedroom homes



**→** View the site plan



## The Teasdale

### **4 BEDROOM HOME**



### **GROUND FLOOR**

<b>Kitchen</b> 3.48m × 2.77m	11' 5" × 9' 1"
<b>Dining</b> 2.33m × 3.07m	7' 8" × 10' 1"
<b>Living Room</b> 3.61m × 4.77m	11' 10 × 15' 8"
<b>Study</b> 2.70m × 2.94m	8' 10" × 9' 8"



### FIRST FLOOR

<b>Bedroom 1</b> 3.67m × 3.57m	12' 1" × 11' 9"
<b>Bedroom 2</b> 4.06m × 2.71m	13' 4" × 8' 11"
<b>Bedroom 3</b> 2.71m × 2.83m	8' 11" × 9' 4"
<b>Bedroom 4</b> 2.63m × 1.90m	8' 8" × 6' 3"



## > View our current availability



## The Downham

#### **4 BEDROOM HOME**



#### **GROUND FLOOR**

<b>Kitchen</b> 2.89m × 2.98m	9' 6" × 9' 10"
Family/Dining 5.04m × 2.98m	16' 7" × 9' 10"
<b>Living Room</b> 3.18m × 5.27m	10' 5" × 17' 4"



#### FIRST FLOOR

Bedroom 1	
4.30m × 3.03m	14' 1" × 10' 0"
<b>Bedroom 2</b> max. 3.51m × 3.28m	11' 6" × 10' 9"
<b>Bedroom 3</b> 3.55m × 3.03m	11' 8" × 10' 0"
<b>Bedroom 4</b> 2.62m × 2.53m	8' 7" × 8' 4"





## > View our current availability



## The Bradenham

### **4 BEDROOM HOME**



### **GROUND FLOOR**

**Living Room** 

4.64m × 3.43m 15' 3" × 11' 3"

Family/Breakfast Area

2.35m × 2.08m 7' 9" × 6' 10"

Kitchen

2.35m × 3.34m 7' 9" × 11' 0"

**Dining Room** 

2.35m × 2.87m 7' 9" × 9' 5"



### FIRST FLOOR

<b>Bedroom 1</b> max. 4.43m × 4.02m	14' 6" × 13' 2"
<b>Bedroom 2</b> max. 2.63m × 4.37m	8' 8" × 14' 4"
<b>Bedroom 3</b> max. 2.67m × 3.58m	8' 9" × 11' 9"
<b>Bedroom 4</b> 2.40m × 3.32m	7' 11" × 10' 11"





## > View our current availability



## The Lydford

**4 BEDROOM HOME** 



### **GROUND FLOOR**

Kitchen / Dining Area

5.36m × 3.38m 17' 7" × 11' 1"

**Living Room** 

4.49m × 3.27m 14' 9" × 10' 9"



### FIRST FLOOR

**Bedroom 1** 

3.79m × 3.17m 12' 5" × 10' 5"

Bedroom 2

3.35m × 3.17m 11' 0" × 10' 5"

Bedroom 3 max.

3.30m × 2.10m 10' 10" × 6' 11"

**Bedroom 4** 

2.23m × 2.10m 7' 4" × 6' 11"





## View our current availability



## The Easedale

### **3 BEDROOM HOME**



### **GROUND FLOOR**

**Living Room** 

5.10m × 3.02m 16' 9" × 9' 11"

Kitchen / Dining Area

16' 9" × 9' 8" 5.10m × 2.95m



### FIRST FLOOR

**Bedroom 1** 

3.78m × 3.08m 12' 5" × 10' 1"

Bedroom 2

2.95m × 2.86m 9'8" × 9'5"

Bedroom 3

9'8"×7'1" 2.95m × 2.15m

## Discover more about this home



## > View our current availability



## The Milldale

### **3 BEDROOM HOME**



## **GROUND FLOOR**

Kitchen / Dining Area

4.62m × 2.96m 15' 2" × 9' 9"

**Living Room** 

4.62m × 3.22m 15' 2" × 10' 7"



#### FIRST FLOOR

Bedroom 1 min.

2.83m × 3.22m 9' 3" × 10' 7"

Bedroom 2

2.61m × 3.03m 8' 7" × 9' 11"

**Bedroom 3** 

3.03m × 1.91m 9' 11" × 6' 3"





View our current availability



## The Aldenham

### **3 BEDROOM HOME**



## **GROUND FLOOR**

10	٠.		
K	110	no	n

KILCHEH	
3.00m × 2.95m	9' 10" × 9' 8"
Living Room	
4.32m × 3.18m	14' 2" × 10' 5"
Dining Room	
3.10m × 2.62m	10' 2" × 8' 7"



### FIRST FLOOR

<b>Bedroom 1</b> max. 3.17m × 4.10m	10' 5" × 13' 6"
<b>Bedroom 2</b> 3.57m × 2.99m	11' 9" × 9' 10"
<b>Bedroom 3</b> 2.68m × 2.99m	8' 9" × 9' 10"





> View our current availability



## The Alton G

### **3 BEDROOM HOME**



## **GROUND FLOOR**

Living room

4.23m × 3.49m 13' 11" × 11' 6"

**Kitchen / Dining** 

5.26m × 3.20m 17' 3" × 10' 6"



### FIRST FLOOR

**Bedroom 2** 

4.23m × 3.49m 13' 11" × 11' 6"

**Bedroom 3** 

2.16m × 3.28m 7' 1" × 10' 9"



### SECOND FLOOR

**Bedroom 1** 

3.11m × 6.66m 10' 3" × 21' 11"



## Discover more about this home



## View our current availability



## The Gosford

### **3 BEDROOM HOME**



### **GROUND FLOOR**

Living Room max.

4.26m × 3.69m 14' 0" × 12' 1"

Kitchen / Dining Area

4.72m × 2.87m 15' 6" × 9' 5"



### FIRST FLOOR

Bedroom 1 min.

2.96m × 2.83m 9' 9" × 9' 4"

Bedroom 2

3.30m × 2.63m 10' 10" × 8' 8"

Bedroom 3

3.55m × 2.00m 11' 8" × 6' 7"





## > View our current availability



## The Dadford

### **3 BEDROOM HOME**



### **GROUND FLOOR**

Living Room / Dining Area max.

4.38m × 4.36m 14' 5" × 14' 4"

Kitchen

3.37m × 2.22m 11' 1" × 7' 4"



### FIRST FLOOR

**Bedroom 1** 

13' 7" × 7' 10" 4.15m × 2.40m

**Bedroom 2** 

3.61m × 2.40m 11' 10" × 7' 10"

Bedroom 3

2.77m × 1.87m 9' 1" × 6' 2"



## Discover more about this home



## > View our current availability



## The Patterdale

### **3 BEDROOM HOME**



### **GROUND FLOOR**

**Living Room** 

4.62m × 3.22m 15' 2 × 10' 7"

Kitchen/Dining

15' 2" × 8' 1" 4.62m × 2.46m



### FIRST FLOOR

Bedroom 1 min.

2.83m × 3.22m 9'3" × 10'7"

**Bedroom 2** 

2.61m × 2.53m 8'7" × 8'4"

**Bedroom 3** 

2.53m × 1.91m 8' 4" × 6' 3"



## > View our current availability



## The Foxdale

### 2 BEDROOM HOME



## **GROUND FLOOR**

Living Room	4.28m × 3.24m	14' 0" × 10' 7"
Kitchen	3.30m × 2.82m	10' 10" × 9' 3"
Bedroom 1	3.95m × 2.84m	13' 0" × 9' 4"
Bedroom 2	3.62m × 2.34m	11' 11" × 7' 8"



## View our current availability



## The Beckford

### **2 BEDROOM HOME**



### **GROUND FLOOR**

**Living / Dining Room** 

3.98m × 3.73m 13' 1" × 12' 3"

Kitchen

9' 11" × 6' 1" 3.02m × 1.85m



### FIRST FLOOR

Bedroom 1 max.

3.98m × 2.56m 13' 1" × 8' 5"

**Bedroom 2** 

13' 1" × 7' 2" 3.98m × 2.18m



## > View our current availability



## The Hawthorne

2 BEDROOM HOME, TOTAL 597 sq ft



### **PLOT 667**

Living room/Dining/Kitchen		
6.10m × 3.61m	20' 0" × 11' 10"	
Bathroom 1.70m × 2.11m	5' 7" × 6' 11"	
<b>En suite</b> 1.50m × 2.10m	4' 11" × 6' 11"	
<b>Bedroom 1</b> 2.59m × 3.24m	8' 6" × 10' 8"	
<b>Bedroom 2</b> 2.38m × 2.87m	7' 10" × 9' 5"	

## Discover more about this home



### **PLOTS 670 & 673**

Living room/Dining/ 6.10m × 3.61m	<b>Kitchen</b> 20' 0" × 11' 10"
Bathroom 1.70m × 2.11m	5' 7" × 6' 11"
<b>En suite</b> 1.50m × 2.10m	4' 11" × 6' 11"
<b>Bedroom 1</b> 2.59m × 3.24m	8' 6" × 10' 8"
<b>Bedroom 2</b> 2.38m × 2.87m	7' 10" × 9' 5"





## The Maple

2 BEDROOM HOME, TOTAL 597 sq ft





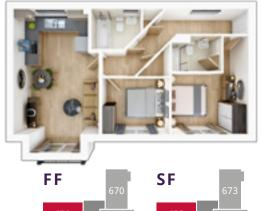
Living room/Dining/Kitchen

### **PLOT 669**

11' 10" × 20' 0" 3.61m × 6.10m **Bathroom** 2.11m × 1.70m 6' 11" × 5' 7" En suite 2.10m × 1.50m 6' 11" × 4' 11" **Bedroom 1** 3.24m × 2.59m 10'8" × 8'6"

Bedroom 2 max.

2.87m × 2.38m 9'5" × 7' 10"



FF	670
672	671

SF	673
675	674

### **PLOTS 672 & 675**

Living room/Dining/Kitchen

3.61m × 6.10m	11' 10" × 20' 0"
Bathroom 2.11m × 1.70m	6' 11" × 5' 7"
<b>En suite</b> 2.10m × 1.50m	6' 11" × 4' 11"
<b>Bedroom 1</b> 3.24m × 2.59m	10' 8" × 8' 6"
<b>Bedroom 2</b> max. 2.87m × 2.38m	9' 5" × 7' 10"



## Discover more about this home



## > View our current availability



## The Willow

2 BEDROOM HOME, TOTAL 578 sq ft





## **PLOT 668**

2.87m × 2.38m

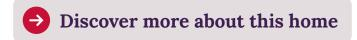
3.61m × 6.10m	Kitchen   11' 10" × 20' 0"
Bathroom 2.11m × 1.70m	6' 11" × 5' 7"
<b>En suite</b> 2.09m × 1.50m	6' 10" × 4' 11"
<b>Bedroom 1</b> 3.24m × 2.59m	10' 8" × 8' 6"
Redroom 2	

9' 5" × 7' 10"



## PLOTS 671 & 674

Living room/Dining/Kitchen 3.61m × 6.10m 11' 10" × 20' 0"		
5.6.III	11 1020 0	
<b>Bathroom</b> 2.11m × 1.70m	6' 11" × 5' 7"	
<b>En suite</b> 2.09m × 1.50m	6' 10" × 4' 11"	
<b>Bedroom 1</b> 3.24m × 2.59m	10' 8" × 8' 6"	
<b>Bedroom 2</b> 2.87m × 2.38m	9' 5" × 7' 10"	





> View our current availability

## Ways to buy

Everyone knows buying a new home is an exciting time. But it can be a stressful one too, which is why our sales executives and customer relations managers are there to help every step of the way, from your initial enquiry right through to opening the front door of your new home for the first time.




# First time buyer?

Here's how we can help

# Existing home owner?

Here's how we can help



Special Offers are subject to Terms and Conditions, and they cannot be combined with other offers/schemes. Please speak to your sales executive for further details.

## Take your next step



Find your dream home on our website.



Book an appointment to view our show homes.



Take a virtual tour of our homes from the comfort of your sofa.

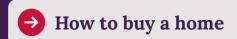


Have your questions answered by calling our sales executives on **01270 449 205.** 



Find out how we can get you moving with our buying schemes.











STONELEY PARK Broad Street, Coppenhall, Crewe, Cheshire CW1 4GS

CONTACT US ON 01270 449 205

