Colney Manor

COLNEY HEATH, HERTFORDSHIRE

A stunning collection of three, four and five bedroom homes situated within the pretty Hertfordshire village of Colney Heath.



Contents



Welcome to Colney Manor









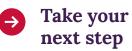












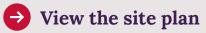


Welcome

A warm welcome to Colney Manor.

Situated in the charming Hertfordshire village of Colney Heath, future residents of the development will benefit from the close proximity to historic St Albans and Hatfield.





The perfect place to be

Hertfordshire is a highly desirable county due to it's close proximity to London and it's cosmopolitan lifestyle. Colney Heath is a small, pretty village with local pubs and green spaces. The River Colne runs through the village and boasts several farms and walking routes. Conveniently situated, this rural village is just off junction 3 of the A1, it is a mere 5.4 miles from the popular City of St Albans, and just 2.3 miles from the nearest train station.

Colney Heath is a secluded haven surrounded by excellent towns and cities.

Local parks and green spaces





Watch development video



Personalise your home

A new Taylor Wimpey home is a blank canvas, ready for you to put your stamp on even before you move in.

You can choose from a range of high quality options for your kitchen, bedroom and bathroom to suit your taste – and all from the comfort of your sofa. We offer dark and light kitchen units and patterned or plain tiles for your bathroom, so whatever your preferred style we've got you covered.

Using our innovative Options Online tool, you can visualise your new home room-by-room and customise each as you go. You can also choose your options with the help of your Sales Executive if you'd prefer.

Our customers have created some fantastic spaces in their homes and you can get inspiration from their choices by following us on Instagram. You can also check out a host of interior design tips on our website.





Options availability is subject to build stage of plots and options won't be available if plots have reached a certain build stage. Please contact the Sales Executive for further information.

Included as standard

From the external features to the finishing touches, every detail of our homes is designed with our customers in mind.

While you'll have the choice to upgrade some of our standard offerings, all of our houses are fitted with a range of high quality features at no extra cost to you.

You'll find a complete list of all items that come as standard in your house below.



Kitchens

All of our kitchens are fitted with beautiful units and worktops and you can choose your preferred style and colour to create your perfect cooking and entertaining space.

A range of accessories including stylish splashbacks, a stainless steel sink and Zeno Taps, and lighting give your kitchen a clean, contemporary finish. You'll get a modern, energy efficient Zanussi oven with built-in gas hob and integrated hood and extractor fan too.

For those homes with utility rooms units will be fitted to match your chosen kitchen style, complete with a stainless steel sink and Zeno Taps.

Energy efficiency

Designed with the future in mind, each home features triple glazing, PV solar panels and waste water heat recovery systems. Each plot also comes with an EV car charger for an electric car.





Bathrooms, en suites and shower rooms

Modern white sanitaryware, including toilet, basin and bath with chrome Ideal Standard taps give your main bathroom a clean look. The same sanitaryware is fitted in en suites and shower rooms which also benefit from an Aqualisa shower and glass enclosure.

For a distinct look, we offer a varied range of Porcelanosa ceramic wall tiles for you to choose from to make your bathroom and en suite stand out from the crowd.

Outside

The outside of your home is just as carefully considered as the inside. Your back garden includes a slabbed patio area and your privacy is protected by a garden fence. You'll also have an outside tap included to make watering your plants that bit easier!



All of the specification listed is included in our houses as standard. For the specification included in our apartments, please see the separate apartment specification list. Standard specifications are correct at time of going to print, but are subject to change without notice. Please contact the Sales Executive for further information. † = Where applicable.

Specification of our houses

Kitchens	
Fitted kitchen with a choice of doors	\checkmark
Choice of post formed laminate worktops with matching upstand*	\checkmark
Chrome 1.5 bowl sink and Zeno tap [†] /1 bowl	\checkmark
Stainless steel electric oven and built-in gas hob	\checkmark
Integrated extractor fan	~
Stainless steel splashback above hob	✓
Bathrooms, en suites, utility and cloakrooms	
Chrome taps and fittings	~
Choice of splashback tiling from selected range [*]	~
Modern white sanitaryware	~
Central heating/hot water system	
Fully programmable gas central heating providing hot water	\checkmark
White thermostatic controlled radiators	\checkmark
Mains pressure hot water system providing plumbing free roof space	\checkmark
Cavity wall insulation	\checkmark
Loft insulation in line with building regulations	\checkmark
Electrical features	
Power points in line with NHBC requirements	~
TV socket to lounge and bedroom one (if indicated on service layout)	~
Fibre connection [‡]	~
One double socket in kitchen and two in main bedroom to incorporate USB charging points	~
Light and power socket to detached garages within curtilage area (site layout dictates)	~
Security and safety	
Mains operated smoke detectors supplied in line with building regulations	~

Standard features * = Options, upgrades and colour choices are available subject to stage of construction † = Where applicable
 ** = Speak to your sales executive about an optional pathway ‡ = Ask the sales team for details

All of the specification listed is included in our houses as standard. For the specification included in our apartments, please see the separate apartment specification list. Recent changes in building regulations may affect the energy performance calculation on some new build homes. This means that the addition of a shower over a bath as an upgrade may no longer be available on selected homes. Please speak to our Sales Executive to find out more. Standard specifications are correct at time of going to print, but are subject to change without notice. Please contact the Sales Executive for further information.

Specification of our houses

Finishing touches	
Flat white finish to ceilings	~
White emulsion to walls	\checkmark
White paint to woodwork	\checkmark
White internal doors with chrome ironmongery	\checkmark
Half height tiling to walls around bath area (only in all main bathrooms)	~
External features	
Smooth finish buff concrete slabs to pathways and patios	~
Digital terrestrial aerial	~
Address plaque	✓
Stainless steel down wall light	~
Wiring for outside rear light	\checkmark
Outside tap to rear garden	\checkmark
Intercom for apartments	\checkmark
Car chargers	\checkmark
Photovoltaic solar panels	\checkmark
Triple glazing	\checkmark
Personnel doors and landing zone are standard to homes with a garage**	\checkmark
Gardens, paths and drives	
Driveways finished in tarmac	\checkmark
450x450 paving slabs	\checkmark
1.8m fencing to rear garden	\checkmark
NHBC 10 year warranty	
NHBC 10 year Buildmark policy	\checkmark
Taylor Wimpey warranty for 2 years from date of legal completion	~



standard features * = Options, upgrades and colour choices are available subject to stage of construction † = Where applicable
 ** = Speak to your sales executive about an optional pathway ‡ = Ask the sales team for details

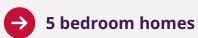
All of the specification listed is included in our houses as standard. For the specification included in our apartments, please see the separate apartment specification list. Recent changes in building regulations may affect the energy performance calculation on some new build homes. This means that the addition of a shower over a bath as an upgrade may no longer be available on selected homes. Please speak to our Sales Executive to find out more. Standard specifications are correct at time of going to print, but are subject to change without notice. Please contact the Sales Executive for further information.

Our homes



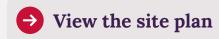














The Eynsford

3 BEDROOM SEMI-DETACHED HOME, TOTAL 972 sq ft / 90.30m²



GROUND FLOOR

Kitchen/Dining 3.80m × 5.07m

.07m 12' 6" × 16' 8"

Lounge 3.43m × 3.11m

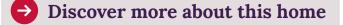
11' 5" × 10' 2"



FIRST FLOOR

Bedroom 1	
4.03m × 4.09m	13' 3" × 13' 5"
Bedroom 2 3.47m × 2.15m	11' 5" × 7' 1"
Bedroom 3 2.42m × 2.84m	9' 4" × 7' 11"

View development





The Keeford

3 BEDROOM SEMI-DETACHED HOME, TOTAL 1,021 sq ft / 94.85m²



GROUND FLOOR Kitchen/Dining 2.75m × 5.40m 9' 0" × 17' 9"

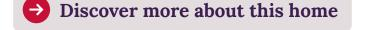
n × 5.40m 9[.] (

Lounge 3.81m × 3.30m 12' 6" × 10' 10"



FIRST FLOOR Bedroom 1 3.18m × 2.80m 10' 5" × 9' 2" Bedroom 2 3.30m × 3.12m 10' 10" × 10' 3" Bedroom 3 2.96m × 2.52m 9' 9" × 8' 3"

View development





The Bittesford

4 BEDROOM SEMI-DETACHED HOME, TOTAL 1,236 sq ft / 114.83m²

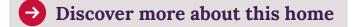


GROUND FLOOR Kitchen/Dining

5.30m × 4.39m	17' 5" × 14' 15"
Lounge	
3.49m × 4.39m	11' 5" × 14' 15"



FIRST FLOOR Bedroom 1 3.51m × 3.40m	11' 6" × 11' 2"
Bedroom 2 3.16m × 2.93m	10' 4" × 9' 8"
Bedroom 3 2.45m × 3.04m	8' 0" × 10' 0"
Bedroom 4 2.13m × 3.51m	7' 0" × 11' 6"



View our current availability



The Rightford

4 BEDROOM DETACHED HOME, TOTAL 1,374 sq ft / 127.65m²



GROUND FLOOR

Kitchen/Dining	
3.31m × 8.33m	10' 10" × 27' 4"
Lounge	
4.19m × 3.19m	13' 9" × 10' 6"
Study	

2.15m × 2.81m

7' 1" × 9' 3"



FIRST FLOOR Bedroom 1 3.26m × 3.06m	10' 9" × 10' 1"
Bedroom 2 3.40m × 3.19m	11' 2" × 10' 6"
Bedroom 3 3.52m × 2.94m	11' 6" × 9' 8"
Bedroom 4 2.20m × 3.06m	7' 3" × 10' 1"

Discover more about this home

View our current availability



The Felton

5 BEDROOM DETACHED HOME, TOTAL 1,581 sq ft / 149.02m²







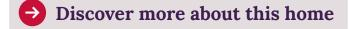
GROUND FLOOR Kitch and /Dining many

Kitchen/Dining max.	
7.89m × 3.13m	25' 11" × 10' 3"
Lounge	
3.15m × 4.63m	10' 4" × 15' 2"
Study	
2.52m × 2.19m	8' 3" × 7' 2"

FIRST FLOOR Bedroom 1 3.15m × 5.71m	10' 4" × 18' 9"
Bedroom 4 2.51m × 3.93m	8' 3" × 12' 11"
Bedroom 5 2.31m × 3.19m	7' 7" × 10' 6"

SECOND FLOOR

Bedroom 2	
3.20m × 3.25m	10' 6" × 10' 8"
Bedroom 3	
Bedroom 3 3.39m × 2.16m	11' 1" × 7' 1"







The Wayford

5 BEDROOM DETACHED HOME, TOTAL 1,836 sq ft / 172.61m²

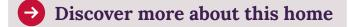


GROUND FLOOR

Kitchen 5.58m × 3.35m	18' 4" × 11' 0"
Dining 3.39m × 3.07m	11' 1" × 10' 1"
Lounge 4.41m × 6.07m	14' 6" × 19' 11"
Study 3.39m × 2.35m	11' 1" × 7' 8"



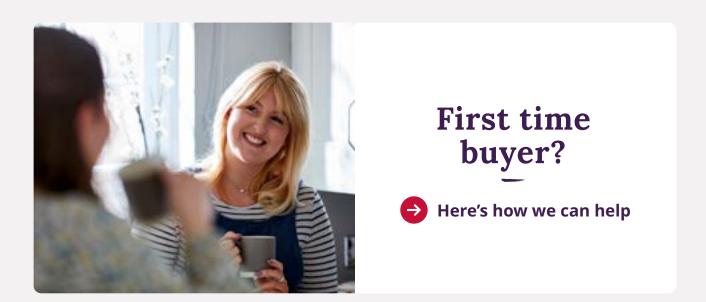
FIRST FLOOR Bedroom 1 3.39m × 3.38m	11' 1" × 11' 1"
5.59111 ^ 5.50111	11 1 ^ 11 1
Bedroom 2 3.68m × 3.47m	12' 1" × 11' 5 "
Bedroom 3 3.02m × 3.81m	9' 11" × 12' 6"
Bedroom 4 4.10m × 2.39m	13' 5" × 7' 10"
Bedroom 5 3.23m × 2.34m	10' 7" × 7' 8"



View our current availability




Everyone knows buying a new home is an exciting time. But it can be a stressful one too, which is why our sales executives and customer relations managers are there to help every step of the way, from your initial enquiry right through to opening the front door of your new home for the first time.



Existing home owner?



Here's how we can help



Special Offers are subject to Terms and Conditions, and they cannot be combined with other offers/schemes. Please speak to your sales executive for further details.

Take your next step



Find your dream home on our website.



Book an appointment to view our show homes.



Take a virtual tour of our homes from the comfort of your sofa.

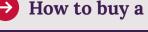


Have your questions answered by calling our sales executives on 01727 532297.



Find out how we can get you moving with our buying schemes.

Book an appointment



How to buy a home





COLNEY MANOR Bullens Green Lane, Colney Heath, Hertfordshire, AL4 0QR **CONTACT US ON** 01727 532297



Taylor Wimpey in their efforts to improve designs reserve the right to alter site plans, floor plans, elevations and specifications without notice. All lifestyle and location imagery used within this brochure is indicative only. Taylor Wimpey houses are sold freehold and apartments are sold leasehold. Please see the development page on our website for further details. For terms and conditions on our schemes and incentives including Help to Buy, Part Exchange and easymover, go to www.taylorwimpey.co.uk/terms. Information is correct at the time of going to print. Please speak to your sales executive for further details.